## Toldraw MacCathe Alpaca

If you can write the word YOU, then YOU can make all the shapes YOU need to draw Macca!



1. Start by drawing the letter Y



2. Draw the letter 0 around the Y



3. Draw the letter U under the Y



4. Add another U
for his mouth



5. Draw two round 0 shapes for his eyes



6. Draw another 0 inside each eye




7. Draw another little 0 inside each eye




8. Add three U shapes to the top of each eye




9. Add three U shapes to the bottom of each eye



10. Draw a stretched out upside down U for his head and neck



11. Draw two upside down U shapes for his ears



12. Colour in his pupils and add some extra strokes to make him look fluffy